



DENER MAKİNA SAN. TİC. LTD. ŞTİ.

 +90 352 321 13 50
 +90 352 321 13 53
 Semerkent Mahallesi Bölükler Küme Evler 538 incesu/KAYSERi
 info@dener.com
 www.dener.com **čF10712 ING-25255**



www.dener.com





DENER MAKİNA, was established in 1974, in Kayseri / TURKEY. It has been manufacturing sheet metal working machines like Fiber Laser Cutting, Servo Electric Press Brake, Ball Screw Press Brake, Hydraulic Press Brakes, Hybrid Press Brake, NC - CNC Hydraulic Shears and Plasma Cutting machines.

Dener Makina's production facilities are located in the industrial and Freezone Area in Kayseri. Since it's beginning, Dener has the philosophy of production with the best quality and latest technology. It crowns this with the ISO 9001 Quality Management System and following European Safety Standards. Dener Makina is a leading Turkish Brand in Sheet Metal Working Machinery. It has qualified workmanship and a complete machinery manufacturing facility in it's 30.000 m2 closed area. Today, Dener machines are working all around the world.



04 AS SERIES CNC GUILLOTINE SHEAR 06 STANDARD EQUIPMENTS 10 OPTIONAL EQUIPMENTS 12 AS SERIES TECHNICAL SPECIFICATIONS 16 BS SERIES NC SWING BEAM SHEAR STANDARD EQUIPMENTS 18 OPTIONAL EQUIPMENTS 20 **BS SERIES TECHNICAL SPECIFICATIONS** 22



AS SERIES CNC GUILLOTINE SHEAR

Dener CNC Guillotine Shears provide, rock solid mechanics, hydraulic, accurate ball screw back gauge, userfriendly CNC Controller high productive shearing machines. Dener Shears are starring form 6 mm up to 20 mm thickness cutting length from 3 mt up to 6 mt as a standard and according to the special demanded higher capacity machines are available.

Dener Guillotine Shears have strong welded steel construction suitable for long operation time. The design of the frame, cutting beam and back gauge to ensure highest rigidity and resistance to torsions and deformations. With the strong design customers can get maximum cutting quality.

With Easy to use CNC controller operator enters the thickness and the type of the material and controller automatically adjust the cutting angel and blade gap.



Optimal Solution For Shearing.

105

107

-

10.00

-10.10

42

18.7

STANDARD EQUIPMENT

ESA S 530 CONTROLLER

- 7" LCD TFT display
- Back gauge control
- Blade gap control
- Cutting angel control
- Cutting length adjustment
- Programmable up to 100 steps
- Positioning correction
- Step repetition
- Inch/mm selection
 2 USB (2.0) ports.
- 128 MB silicon disk.





FOOT PEDAL

Remote Foot Control Pedal with Emergency Stop Button

FRONT ARMS

Table Equipped With Sheet Slider Balls Operations Square Arm With Rear Supporting Nail in T-Slot Front Support Arms With T-Slots





www.dener.com



Excellent cutting quality from 6 mm up to 20 mm with powerful monoblock body



cutting quality. - High stiffness frame

- Less maintenance


BLADE PADS SYSTEM


The Blade Pads System ensures linearity and accuracy in any condition, for the best



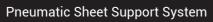
- Straight cutting quality - New design body structure and working system - Faster working system

AS SERIES OPTIONAL EQUIPMENTS





Hydraulic Oil Cooler System








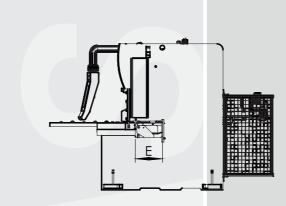


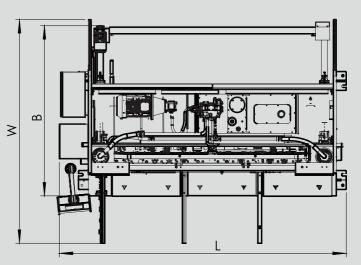
er.com

0

AS SERIES CNC GUILLOTINE SHEAR		AS 3006	AS 3016	AS 3013	AS 3016	AS 3020	AS 4006	AS 4010	AS 4013	AS 4016	AS 4020	AS 6006	AS 6010	AS 6013	AS 6016	AS 6020
Cutting Length	(mm)	3035	3040	3040	3060	3060	4065	4065	4065	4065	4065	6125	6125	6125	6160	6125
Cutting Capacity (Mild Steel)	(mm)	6	10	13	16	20	6	10	13	16	20	6	10	13	16	20
Cutting Angle	degree	0,5-3	0,5-3	0,5-3	0,5-3	0,5-3	0,5-3	0,5-3	0,5-3	0,5-3	0,5-3	0,5-2,5	0,5-2,5	0,5-2,5	0,5-2,5	0,5-2,5
Hold Down Pad Number	pcs	15	17	16	16	16	23	21	21	26	26	31	31	31	31	31
Main Motor	kW	11	22	30	30	37	11	22	30	30	37	11	22	30	45	45
Cutting Pcs (0,5 - 3°)	cuts/min.	29-12	20-11	17-8	13-6	12-5	23-9	20-11	13-6	13-6	12-5	14-6	11-5	11-5	10-5	10-5
Oil Tank	it	200	300	400	600	750	200	400	400	400	750	475	500	400	750	750
Length	L (mm)	3775	3850	3850	3870	3910	4830	4860	4850	4930	4950	6910	6930	7090	7200	7200
Throat Depth	E (mm)	350	350	350	350	350	350	350	350	350	350	350	350	350	350	350
Width Without Ruler	B (mm)	2300	2320	2350	2340	2370	2300	2220	2350	2300	2400	2200	2400	2400	2550	2700
Width	W (mm)	2955	2960	3270	3315	3395	2955	3170	3160	3300	3390	3610	3630	3185	3700	3700
Height	H (mm)	2260	2160	2260	2280	2640	2130	2430	2360	2200	2570	2780	2780	2665	2780	2780
Weight	Kg	8300	10500	13400	15500	21500	11150	14900	18000	21000	27000	22000	25000	35500	49500	55000












BS SERIES SWING BEAM SHEAR

Easy, accurate, rock solid welded steel construction proven design that thousands of customers across the world have come to rely on.

Dener Swing Beam Shears are starring form 6 mm up to 20 mm thickness and cutting lenght from 2 m up to 6 m as a standard and according to the special demanded higher capacity machines are available.

Main features of the Swing Beam Shears are; NC controller for Back Gauge, single point manual blade gap adjustment, 1000 mm motorized ball screw back gauge, cutting length adjustment by timer, 1 m flip up front guarding, Sheet support arms and squaring support, sheet slider table and back slider.





NC CONTROLLER

The HT 071 is a very compact, simply programmable single axis controller for swing beam shear. This unit has back gauge control, retract, and stroke counter and program memory up to 99 programs with 20 steps. Back gauge axis control is two speed Ac control. Referencing is not necessary controller always remember the last position. The back gauge can be moved manually by selecting push buttons in 2 different speeds. Total working hours and total cut counter is also standard with controller.

HT 071 FEATURING

- LCD display
- Back gauge control
- Actual position visualization
- Stock counter
- Program memory up to 99 parts
- Programmable up to 20 steps
- User-friendly one-touch programming
- Retract
- Semi automatic and automatic funtion.
- Stroke limitation







FRONT ARMS

Table Equipped With Sheet Slider Balls Operations Square Arm With Rear Supporting Nail in T-Slot Front Support Arms With T-Slots











Sheet Slider

Motorized Back Gauge has ± 0,1mm Accuracy

Front Protection Frame

Hold Down Pads



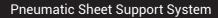
BS SERIES OPTIONAL EQUIPMENT





Hydraulic Oil Cooler System











BS SERIES NC SWING BEAM SHEAR																
		BSY	BS	BS	BS	BS	BS	BS	BS	BS	BS	BS	BS	BS	BS	BS
		3006	3010	3013	3016	3020	4006	4010	4013	4016	4020	6006	6010	6013	6016	6020
Cutting Length	(mm)	3120	3120	3120	3120	3120	4160	4160	4160	4160	4160	6240	6240	6240	6240	6240
Cutting Capacity (Mild Steel)	(mm)	6	10	13	16	20	6	10	13	16	20	6	10	13	16	20
Cutting Angle	degree	1,39	2	2,5	2,5	2,5	1,33	2	2	2	2	1,33	1,5	1,5	1,5	1,5
Hold Down Pad Number	pcs	15	15	15	15	18	19	19	19	19	19	37	37	37	37	28
Main Motor	kW	11	22	30	30	37	11	22	30	30	37	11	22	30	37	37
Cutting Pcs	cuts/min.	18	12	12	12	9	14	8	8	8	6	4	4	4	4	4
Oil Tank	lt	200	200	400	400	475	240	240	400	400	475	475	475	600	600	600
Length	L (mm)	3840	3850	3850	3875	3950	4890	4910	4930	4950	4980	6910	6930	6950	6985	6985
Throat Depth	E (mm)	150	150	150	150	150	150	150	150	150	150	150	150	150	315	360
Width Without Ruler	B (mm)	2050	2175	2270	2350	2420	2050	2160	2345	2380	2400	2450	2480	2500	2500	2500
Width	W (mm)	2745	3060	3160	3200	3350	2750	3120	3160	3190	3350	3610	3630	3650	3700	3700
Height	H (mm)	1700	1850	2000	2170	2430	1820	2000	2100	2480	2600	2730	2730	2730	2730	2730
Weight	Kg	6500	12250	13500	15000	22000	8000	10500	16750	18400	25500	23000	25000	27750	34500	44950

